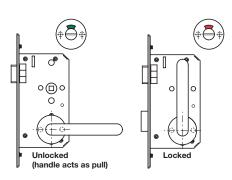
Lever Handle Sets

This set is designed for use on single swing doors. With the door in the unlocked position, both the lever handles will be in the horizontal position with the indicator showing green.

To enter depress lever, in the normal way.

When locking, the inside lever handle is moved to the vertical, throwing the deadbolt and changing the indicator to red.

To exit, the lever handle is moved back to the horizontal, which retracts the deadbolt and a further depression then releases the latch bolt.



⊕ Ō o 🚇

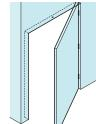
38



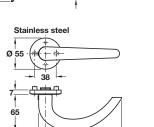


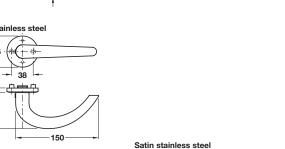
Right hand





HAFELE













A Lever handle, indicator and lock set

- Handed
- 2x Large lever handles
- Emergency release indicator
- Special bathroom lock, stainless steel forend and
- Self adhesive instruction badge 'Lift lever to lock'
- Bolt through fixings included

Satin stainless steel

	Left hand	Right hand
Cat. No.	911.78.021	911.78.022

Order aty: 1 set

Polished anodised aluminium

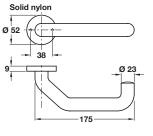
	Left hand	Right hand
Cat. No.	911.78.023	911.78.024

Order qty: 1 set

Solid nylon

Solid nylon coloured version available, contact us for more information on colours and order quantities

Order qty: 1 set





Tactile signage is shown in Section 4, page 6 For further information on special signage, please contact our sales office.

B WC graphic signage

- Ø 75 mm x 2 mm thick
- Black silk screened symbol
- Drilled and countersunk
- Fixing screws included







 Stainless steel or aluminium 			
Finish	Disabled	Male	Female
Satin stainless steel	987.15.400	987.15.200	987.15.300
Pol. stainless steel	987.15.401	987.15.201	987.15.301
Pol. anodised aluminium	987.15.409	987.15.209	987.15.309

Order qty: 1 pc

TCH-AI 2008, HUK. Dimensional data not binding. We reserve the right to alter specifications without notice.

C WC graphic signage

- Ø 75 mm x 2 mm thick
- Silk screened symbol
- · Self adhesive
- Acrylic







Order qty: 1 pc