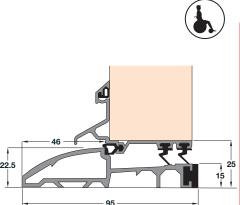
HAFELE

A Threshold seal, severe rating

- Suitable for hinged doors, opening in
- Suitability: Commercial and public buildings, residential, severe exposure, normal site conditions, wheelchair and trolleys, domestic
- Complies with regulation M (Part T- Scotland)
- Tested to BSI to BS 6375 part 1 Class C achieving 1000 pascals
- Easy fit, no notching
- Fitting tolerance 6 mm
- Ends protected by weather deflecting end caps
- Unique thermal break prevents cold transfer
- Fixing screws included
- Aluminium with EPDM seals

Length	Cat. No.
914 mm	950.17.211
1828 mm	950.17.212
1828 mm	950.17.212

Order qty: 1 pc



Items A, B, C and D.
Photograph shows gold finish,
actual finish is aluminium

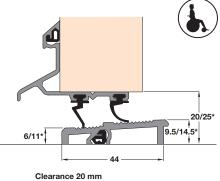


B Threshold seal, normal rating

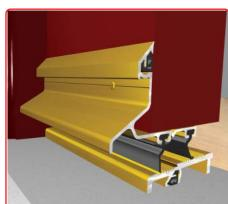
- Suitable for hinged doors, opening in and out
- Suitability: Industrial, commercial and public buildings, residential, normal site conditions, wheelchair and trolleys, domestic vehicle
- Complies with regulation M
- Fitting tolerance 4 mm
- No seal underfoot to be damaged
- No gutter to collect water or dirt
- Ends protected by weather deflecting end caps
- Fixing screws included
- Aluminium with EPDM seals

Clearance	914 mm	1828 mm
20mm	950.17.221	950.17.222
25mm	950.17.231	950.17.232

Order qty: 1 pc





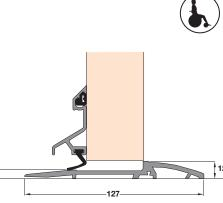


C Threshold seal, normal rating

- Suitable for hinged doors opening in and out
- Suitability: Industrial, commercial and public buildings, normal site conditions, forklift, wheelchair and trolleys, commercial and domestic
- Designed for use with panic bolts on emergency doors, 4 mm thick profiled upstand secures bottom shoot
- Low profile, 12 mm upstand
- Fitting tolerance, subject to installation
- Ends protected by weather deflecting end caps
- Fixing screws included
- Aluminium with EPDM seals

Length	Cat. No.
1000 mm	950.17.241
1828 mm	950.17.242

Order qty: 1 pc





Item D. Catalogue shows... 'Length 1866 mm' Correct dimension is 1829 mm

D Threshold seal

- Suitable for hinged doors opening in and out
- Suitability: Residential, normal site conditions, wheelchair and trolleys, domestic vehicle
- Complies with regulation M
- Fitting tolerance 4 mm
- Does not present an obstacle to wheeled traffic ideal for disabled
- Unique design eliminates need to rebate door
- Fixing screws included
- Aluminium, EPDM seal

Length	Cat. No.
933 mm	950.17.251
(1829 mm)	950.17.252

Order qty: 1 pc

