

Application: Vertically adjustable sliding door fitting for low and restricted headroom applications. Tandem rollers made of high-grade polyamide, mounted in an aluminium carriage, ensure exceptionally light and silent action. All parts are corrosion resistant

• Range: Max. door weight 80 kg Min. door thickness 35 mm Max. door height normally 2.3 m

- . Tracks are not included in the fitting set and must be ordered separately
- Installation drawing reference 17689

For ancillary door fittings, locks, handles, bolts, seals, etc. see pages 4-6

### A Junior 80 top track

With screw-holes for soffit fixing. Silver anodised aluminium

Length	Cat. No.		
2.0 m 940.80.200			
2.5 m	940.80.250		
3.0 m 940.80.300			

Order qty: 1 pc (2.0, 2.5 or 3.0 m length)

#### Junior 80/B fitting set

B Trolley hanger. Sleeve bearing mounted, highgrade polyamide, tandem rollers. Retainer profile with suspension plate. **M10** hanger pendant and tension bolt. Complete with fastening materials

C Locking wrench. For suspension profile

D Profile plugs. Grey plastic

E Track stopper. For adjustable mounting in top track. Zinc alloy, black painted, housing with steel spring and rubber buffer. Adjustable retaining

F Guide, rattle proof. For screw mounting to floor. Black plastic

## G Rubber buffer. Screw fixing

For 1 door	
<b>B</b> Trolley hanger	2 pcs
C Locking wrench	<b>1</b> pc
<b>D</b> Profile plugs	2 pcs
E Track stopper	<b>1</b> pc
<b>F</b> Guide	<b>1</b> pc
<b>G</b> Rubber buffer	<b>1</b> pc
Cat. No.	940.80.002

Order qty: 1 set

Important mounting note: If the sliding door is required to stop at both ends, we recommend installing an additional track stopper E

# **E** Additional track stopper

Cat. No		940.80.041
Order qty:	1 рс	

# H Assembly wedge

For insertion in trolley hanger retainer profile. Allows trolley hangers to be fixed from the side edge of the panel, when the top track and the top of the door is inset into the ceiling, making fixing from the front impossible. Allows installation and removal of doors without disassembling door linings and channels. Aluminium

Cat. No. 940.80.050 Order qty: 1 set (2 pcs)

#### Item I and J: Alternative light duty guiding with continuous aluminium channel:

Guide. Light duty. Steel plate with nylon blade

Cat. No	409.12.990
Order aty:	1 pc (2 pcs required per door)

#### J Channel

TCH-AI 2008, HUK. Dimensional data not binding. We reserve the right to alter specifications without notice.

Pre-drilled for countersunk screws. Bright aluminium

i io aimoa ioi	coantorcant corovo.	Brigint alarminari
Length	2.1 m	3.0 m
Cat. No.	409.14.010	409.14.029

Order qty: 1 pc (2.1 or 3.0 m length)





145

Clip-on pelmet:

Door with

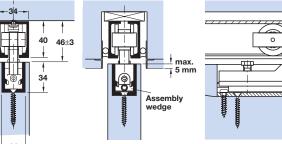
page 20

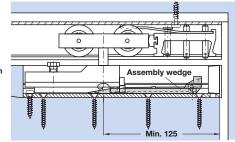
35

G



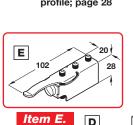




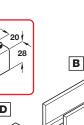


Top track side fixing profile; page 28

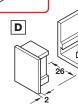
Two top tracks are mounted side by side for double or multiple doors

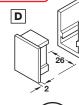


F











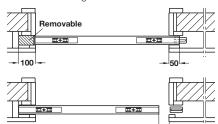


## Assembly wedge H fixing:

If a cover panel is fitted, this must either be removable or a 100 mm wide removable lock strip must be fitted on the lock side.

The sliding door must run max. 5 mm in the ceiling or in the top of the door lining.

When closed the sliding door must not be positioned more than 50 mm behind the cover panel. Installation drawing reference 15596.



02.04.09/2\*



С

15