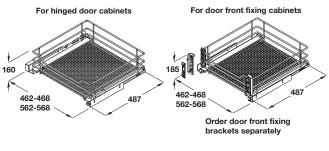




Pull out storage baskets

Storage basket sets for hinged door cabinets or cabinets with door fronts

Sets include 1 basket and 1 pair of runners, for either 500 or 600 mm cabinet widths.

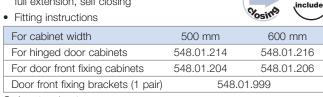


Pull out storage set with chrome wire mesh baskets

- To suit 500 or 600 mm cabinet widths with 15/16 or 18/19 mm board thickness
- Minimum internal depth: 515 mm
- Comprises:

1x Storage basket, chrome-plated steel, mesh chrome wire, max. load carrying capacity 20 kg per basket

• 1x Pair ball bearing runners, galvanized steel, full extension, self closing



of

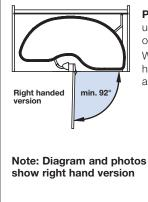
Fixings

Order qty: 1 set



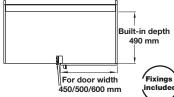
Slide corner pull out shelving unit

Slide corner includes two shelves and all fittings for installation in corner cabinets. Shelves do not obstruct adjacent cabinet when pulled out and pull out independently of each other.



Please note: 92° cabinet hinges must be used, as door needs to open a minimum of 92° to allow the unit to pull out. Wide corner post must also be fitted, if D

handles or similar protruding handles are used on the unit doors.



Slide corner shelving unit

- Suitable for 900, 1000 or min. 1000 mm corner base cabinets
- Built-in depth: 490 mm
- Left or right handed
- Designed so that the pull-out section automatically begins to pivot as the unit is pulled out of the cabinet
- Shelves pull out independently of one another
- Set includes 2x laminated wooden shelves, with a white base and polished chrome rail, slide and pivoting mechanism and fitting instructions

For cabinet width	For door width	Left hand	Right hand
900 mm	450 mm	542.07.746	542.07.745
1000 mm	500 mm	542.07.751	542.07.750
Min. 1000 mm	600 mm	542.07.761	542.07.760
Order qty: 1 pc			



1