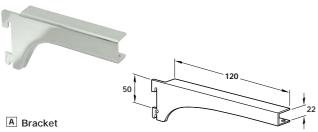
Load carrying capacities shown are for a shelf

with an evenly distributed load





- For 22 mm thick wooden shelves
- Load carrying capacity 55 kg
- Plastic coated or chrome plated steel



Finish	Chrome plated	Silver coloured (RAL 9006)
Cat. No.	772.79.212	770.79.212

Packing: 1 pair



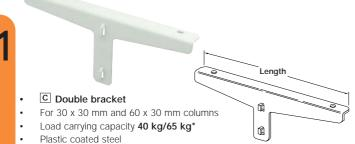


- For 8-10 mm thick glass shelves
- With clamping screws
- Load carrying capacity 55 kg
- Plastic coated or chrome plated steel



Finish	Chrome plated	Silver coloured (RAL 9006)
Cat. No.	772.79.213	770.79.213

Packing: 1 pair



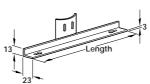
C Double bracket

Length	White (RAL 9003)	Silver coloured (RAL 9006)
200 mm	772.78.212	770.78.220
300 mm	• 772.78.310	770.78.230
400 mm*	772.78.418	770.78.240

Packing: 10 pairs



- For round columns Ø 60 mm
- With 2 suction pads for glass shelves, also suitable for wooden shelves
- Load carrying capacity 40 kg
- Plastic coated steel



D Double bracket

Length	Silver coloured (RAL 9006)
200 mm	770.77.220
300 mm	770.77.230
400 mm	770.77.240

Packing: 1 pc



- E Suction pads
- For mounting glass shelves
- For use with brackets, double brackets and clip on supports
- Plastic



E Suction pads

Finish	Cat. No.
Transparent	772.22.005

Packing: 100 pcs

24.08.05/1